

GAUUHATI UNIVERSITY

A NAAC 'A' GRADE INSTITUTION GOPINATH BARDOLOI NAGAR, JALUKBARI GUWAHATI-781014 (ASSAM)



WWW. GAUHATI.AC.IN

SUPPORTING DATA

NAAC 4TH CYCLE OF ACCREDITION PROVIDED BY-IQAC, GAUHATI UNIVERSITY

CRITERION 6

Assessment term: 2018-2023

Sub criterion 6.5

Internal Quality Assurance System

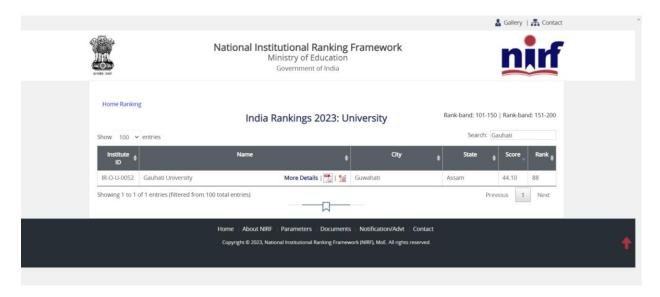






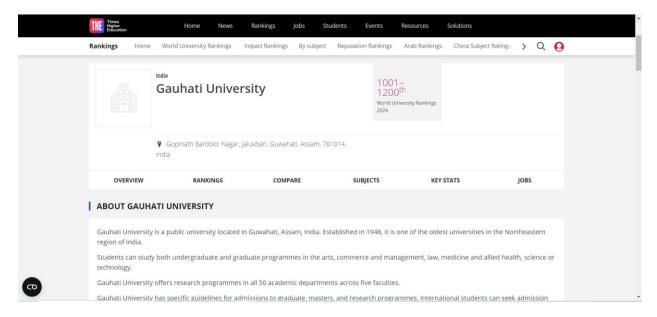
NIRF 2023

https://www.nirfindia.org/nirfpdfcdn/2023/pdf/University/IR-O-U-0052.pdf



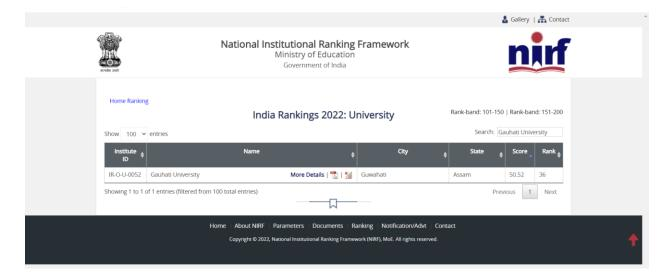
Times Higher Education: World University Ranking 2024

https://www.timeshighereducation.com/world-university-rankings/gauhati-university



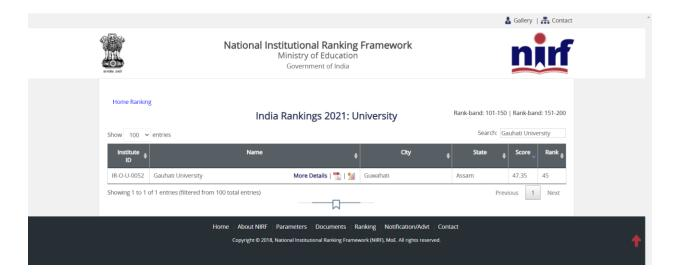
NIRF-2022

Link: https://www.nirfindia.org/2022/UniversityRanking.html



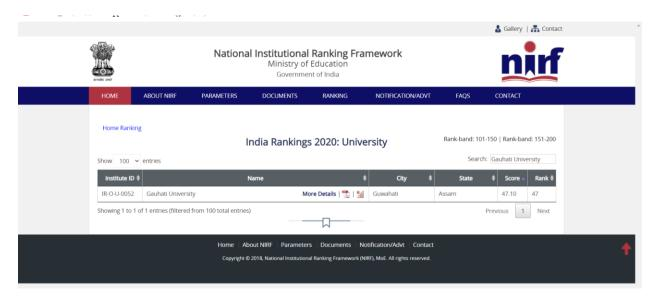
NIRF-2021

Link: https://www.nirfindia.org/2021/UniversityRanking.html



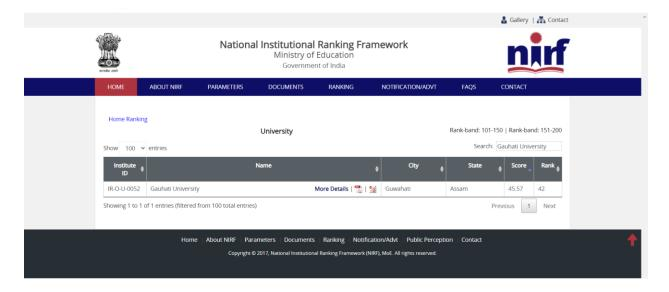
NIRF-2020

Link: https://www.nirfindia.org/2020/UniversityRanking.html



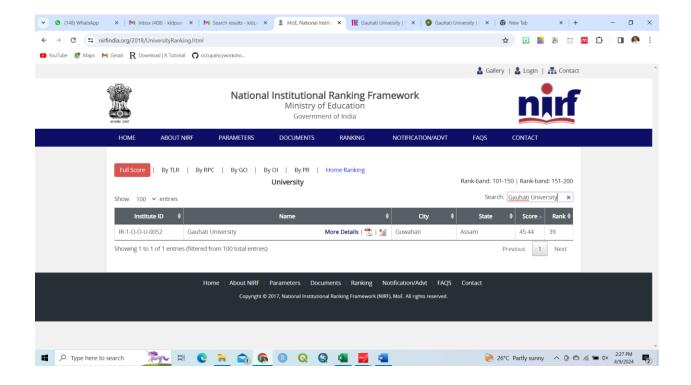
NIRF-2019

https://www.nirfindia.org/2019/UniversityRanking.html



NIRF-2018

https://www.nirfindia.org/2018/UniversityRanking.html



National Institutional Ranking Framework

Ministry of Education
Government of India

Data Submitted by Institution for India Rankings '2023'

Institute Name: Gauhati University [IR-O-U-0052]

Sanctioned (Approved) Intake

Academic Year	2021-22	2020-21	2019-20	2018-19	2017-18	2016-17
UG [3 Years Program(s)]	120	120	120	-	-	-
UG [4 Years Program(s)]	135	135	135	135	-	-
UG [5 Years Program(s)]	60	60	60	60	60	-
PG [1 Year Program(s)]	15	-	-	-	-	-
PG [2 Year Program(s)]	1990	1990	-	-	-	-
PG [3 Year Program(s)]	21	21	21	-	-	-
PG-Integrated	60	60	60	85	85	-

Total Actual Student Strength (Program(s) Offered by your Institution)

(All programs of all years)	No. of Male Students	No. of Female Students	Total Students	Within State (Including male & female)	Outside State (Including male & female)	Outside Country (Including male & female)	Economically Backward (Including male & female)	Socially Challenged (SC+ST+OBC Including male & female)	No. of students receiving full tuition fee reimbursement from the State and Central Government	No. of students receiving full tuition fee reimbursement from Institution Funds	No. of students receiving full tuition fee reimbursement from the Private Bodies	No. of students who are not receiving full tuition fee reimbursement
UG [3 Years Program(s)]	425	568	993	961	32	0	67	468	218	35	0	282
UG [4 Years Program(s)]	1574	774	2348	2289	58	1	462	711	312	55	5	801
UG [5 Years Program(s)]	492	820	1312	1262	50	0	55	542	168	30	0	399
PG [1 Year Program(s)]	89	250	339	335	4	0	138	136	45	21	0	208
PG [2 Year Program(s)]	2348	4716	7064	6964	92	8	571	3712	4202	49	32	0
PG [3 Year Program(s)]	33	30	63	36	27	0	3	45	33	4	0	11
PG-Integrated	603	961	1564	1509	55	0	284	521	323	41	0	441

Placement & Higher Studies

UG [3 Years Program(s)]: Placement & Higher Studies for previous 3 years

2017-18	120	120	2018-19	0	2019-20	111	48	315000(Three Lakhs Fifteen Thousand)	52
2018-19	120	120	2019-20	0	2020-21	112	31	325000(e lakhs Twenty five thousand)	48
2019-20	120	120	2020-21	0	2021-22	120	52	350000(Three Lakh Fifty Thousand)	57

UG [4 Years Program(s)]: Placement & Higher Studies for previous 3 years

Academic Year	No. of first year students intake in the year	No. of first year students admitted in the year	Academic Year	No. of students admitted through Lateral entry	Academic Year	No. of students graduating in minimum stipulated time	No. of students placed	Median salary of placed graduates per annum(Amount in Rs.)	No. of students selected for Higher Studies
2016-17	140	158	2017-18	11	2019-20	118	80	374000(Three Lakh Seventy Four Thousand)	9
2017-18	140	131	2018-19	12	2020-21	122	35	365000(Three Lakh Sixty Five Thousand)	20
2018-19	135	137	2019-20	16	2021-22	131	68	440000(Four Lakh Forty Thousand)	18

UG [5 Years Program(s)]: Placement & Higher Studies for previous 3 years

Academic Year	No. of first year students intake in the year	No. of first year students admitted in the year	Academic Year	No. of students admitted through Lateral entry	Academic Year	No. of students graduating in minimum stipulated time	No. of students placed	Median salary of placed graduates per annum(Amount in Rs.)	No. of students selected for Higher Studies
2015-16	60	60	2016-17	0	2019-20	55	18	297000(Two lakhs nienty Seven thousand)	31
2016-17	60	60	2017-18	0	2020-21	59	16	305000(Three lakhs Five Thousand)	36
2017-18	60	60	2018-19	0	2021-22	51	9	320000(Three Lakh Twenty Thousand)	31

PG [1 Years Program(s)]: Placement & Higher Studies for previous 3 years

Academic Year	No. of first year students intake in the year	No. of first year students admitted in the year	Academic Year	No. of students graduating in minimum stipulated time	No. of students placed	Median salary of placed graduates per annum(Amount in Rs.)	No. of students selected for Higher Studies
2019-20	10	10	2019-20	10	1	480000(Four Lakh Eighty Thousand)	9
2020-21	10	10	2020-21	10	2	480000(Four Lakh Eighty Thousand)	8
2021-22	15	12	2021-22	11	2	480000(Four Lakh Eighty Thousand)	9

PG [2 Years Program(s)]: Placement & Higher Studies for previous 3 years

Academic Year	No. of first year students intake in the year	No. of first year students admitted in the year	Academic Year	No. of students graduating in minimum stipulated time	No. of students placed	Median salary of placed graduates per annum(Amount in Rs.)	No. of students selected for Higher Studies
---------------	---	---	---------------	---	---------------------------	---	---

2018-19	1990	1990	2019-20	1820	379	515000(Five lakhs Fifteen thousand)	735
2019-20	1990	1990	2020-21	1914	346	525500(Five lakhs twenty five thousand five hundred)	836
2020-21	1990	1990	2021-22	1971	398	840000(Eight Lakh Forty Thousand)	950

PG [3 Years Program(s)]: Placement & Higher Studies for previous 3 years

Academic Year	No. of first year students intake in the year	No. of first year students admitted in the year	Academic Year	No. of students admitted through Lateral entry	Academic Year	No. of students graduating in minimum stipulated time	No. of students placed	Median salary of placed graduates per annum(Amount in Rs.)	No. of students selected for Higher Studies
2017-18	21	21	2018-19	0	2019-20	21	21	710500(Seven lakhs ten thousand five hundred)	0
2018-19	21	21	2019-20	0	2020-21	21	20	725500(Seven lakhs twenty five thousand five hundred)	1
2019-20	21	21	2020-21	0	2021-22	21	21	750000(Seven lakh fifty thousand)	0

PG-Integrated [5 Years Program(s)]: Placement & Higher Studies for previous 3 years

Academic Year	No. of first year students intake in the year	No. of first year students admitted in the year	Academic Year	No. of students graduating in minimum stipulated time	No. of students placed	Median salary of placed graduates per annum(Amount in Rs.)	No. of students selected for Higher Studies
2015-16	55	55	2019-20	51	23	435500(Four lakhs thirty five thousand five hundred)	21
2016-17	85	85	2020-21	68	35	445500(Four lakhs forty five thousnad five hundred)	18
2017-18	85	85	2021-22	81	19	320000(Three Lakh Twenty Thousand)	25

Ph.D Student Details

Ph.D (Student pursuing doctoral program till 2021-22)								
Total Students								
Full Time		323						
Part Time 15								
	No. of Ph.D students graduate	ed (including Integrated Ph.D)						
	2021-22	2020-21	2019-20					
Full Time	323	331	344					
Part Time	15	138	159					

Financial Year	2021-22	2020-21	2019-20
	Utilised Amount	Utilised Amount	Utilised Amount
Annual Capital Expenditure on Academic Activities and Resources (excluding expenditure on buildings)			
Library	34323090 (Three Crore Forty Three Lakh Twenty Three Thousand Ninety)	20545060 (Two Crore Five Lakh Forty Five Thousand Sixty)	39083515 (Three Crore Ninety Lakh Eighty Three Thousand Five Hundred Fifteen)
New Equipment for Laboratories	38919801 (Three Crore Eighty Nine Lakh Nineteen Thousand Eight Hundred One)	214787900 (Twenty One Crore Forty Seven Lakh Eighty Seven Thousand Nine Hundred)	195080000 (Nineteen Crore Fifty Lakh Eighty Thousand)
Engineering Workshops	30285960 (Three Crore Two Lakh Eighty Five Thousand Nine Hundred Sixty)	22480950 (Two Crore Twenty Four Lakh Eighty Thousand Nine Hundred Fifty)	54289765 (Five Crore Forty Two Lakh Eighty Nine Thousand Seven Hundred Sixty Five)
Studios	735000 (Seven Lakh Thirty Five Thousand)	692000 (Six Lakh Ninety Two Thousand)	650000 (Six Lakh Fifty Thousand)
Other expenditure on creation of Capital Assets (excluding expenditure on Land and Building)	284937050 (Twenty Eight Crore Forty Nine Lakh Thirty Seven Thousand Fifty)	245690678 (Twenty Four Crore Fifty Six Lakh Ninety Thousand Six Hundred Seventy Eight)	411044293 (Forty One Crore Ten Lakh Forty Four Thousand Two Hundred Ninety Three)

Financial Resources: Utilised Amount for the Operational Expenditure for previous 3 years

Financial Year	2021-22	2020-21	2019-20
	Utilised Amount	Utilised Amount	Utilised Amount
Annual Operational Expenditure			
Salaries (Teaching and Non Teaching staff)	1906109033 (One Hundred Ninety Crore Sixty One Lakh Nine Thousand Thirty Three)	2474753000 (Two Hundred Forty Seven Crore Forty Seven Lakh Fifty Three Thousand)	2146740684 (Two Hundred Fourteen Crore Sixty Seven Lakh Forty Thousand Six Hundred Eighty Four)
Maintenance of Academic Infrastructure or consumables and other running expenditures(excluding maintenance of hostels and allied services,rent of the building, depreciation cost, etc)	267327889 (Twenty Six Crore Seventy Three Lakh Twenty Seven Thousand Eight Hundred Eighty Nine)	281039926 (Twenty Eight Crore Ten Lakh Thirty Nine Thousand Nine Hundred Twenty Six)	996165465 (Ninety Nine Crore Sixty One Lakh Sixty Five Thousand Four Hundred Sixty Five)
Seminars/Conferences/Workshops	8902480 (Eighty Nine Lakh Two Thousand Four Hundred Eighty)	8556500 (Eighty Five Lakh Fifty Six Thousand Five Hundred)	9700000 (Ninety Seven Lakh)

Sponsored Research Details

Financial Year	2021-22	2020-21	2019-20
Total no. of Sponsored Projects	114	103	96
Total no. of Funding Agencies	30	30	27
Total Amount Received (Amount in Rupees)	214663539	101170543	375737442
Amount Received in Words	Twenty One Crore Forty Six Lakh Sixty Three Thousand Five Hundred Thirty Nine	Ten Crore Eleven lakh Seventy Thousand Five Hundred Forty Three	Thirty Seven Crore Fifty Seven Lakh Thirty Seven Thousand Four Hundred Forty Two

Consultancy Project Details

Financial Year	2021-22	2020-21	2019-20
Total no. of Consultancy Projects	106	121	54
Total no. of Client Organizations	106	121	54
Total Amount Received (Amount in Rupees)	28448770	22175132	38098500
Amount Received in Words	Two Crore Eighty Four Lakh Forty Eight Thousand Seven Hundred Seventy	Two crore twenty one lakhs seventy five thousand one hundred thirty two only	Three crore eighty lakh ninety eight thousand five hundred only

Executive Development Program/Management Development Programs

Financial Year	2021-22	2020-21	2019-20
Total no. of Executive Development Programs/ Management Development Programs	19	23	21
Total no. of Participants	1285	1470	681
Total Annual Earnings (Amount in Rupees)(Excluding Lodging & Boarding Charges)	1324765	870200	824000
Total Annual Earnings in Words	Thirteen Lakh Twenty Four Thousand Seven Hundred Sixty Five	Eight Lakh Seventy Thousand Two Hundred	Eight Lakh Twenty Four Thousand

PCS Facilities: Facilities of Physically Challenged Students

<u> </u>		
1. Do your institution buildings have Lifts/Ramps?	Yes, more than 80% of the buildings	
2. Do your institution have provision for walking aids, including wheelchairs and transportation from one building to another for handicapped students?	Yes	
3. Do your institution buildings have specially designed toilets for handicapped students?	Yes, more than 80% of the buildings	

Accreditation

NAAC Accreditation

Does your institute have a valid NAAC Accreditation?	YES	YES	
Valid from	Valid upto	CGPA	
16-08-2018	15-08-2023	3.04	
21-03-2010	27-03-2015	2.91	
12-02-2002	11-02-2007	2.90	

Faculty Details

Number of faculty members entered	429
-----------------------------------	-----